

### FRESNO COUNTY ZOO AUTHORITY

#### **MEETING AGENDA**

#### 9:00 AM, Wednesday, September 27, 2023

Fresno Chaffee Zoo

#### Simba Room

#### 894 West Belmont Avenue, Fresno, CA 93728

#### (559) 498-5910

- 1. Call to Order
- 2. Roll Call
- 3. Approve Agenda
- 4. Public Comments

This portion of the meeting is reserved for persons desiring to address the board on matters within the Board's jurisdiction that are not on the agenda. Attention is called to the fact that the Board is prohibited from taking any action on matters that are not on the agenda. Members of the public are limited to three minutes to speak during Public Comments as well as for each item on the agenda. Before beginning comments, please state for the record your name and affiliation, if any

- 5. Approve Consent Agenda Items These matters are routine in nature and are usually approved by a single vote. Prior to action by the Board, the public will be given the opportunity to remove any item from the Consent Calendar. Items removed from the Consent Calendar may be heard immediately following approval of the Consent Calendar
  - a. Review and approve minutes of July 26, 2023
  - b. Review and approve payment of County of Fresno September 2023 invoice for Professional and Specialized Services in the amount of \$41,679.52 for services through August 2023
  - c. Receive Treasurer's Reports for July and August 2023
- 6. Receive Fresno Chaffee Zoo Director's report
- 7. Receive Fresno Chaffee Zoo Corporation's July 2023 Year-to-Date Financial Report and August 2023 Early Insights

- 8. Approve and authorize release of retention withheld on construction and design services related to Kingdoms of Asia totaling \$907,052.46 for the following vendors:
  - Beez Kneez Creative \$3,236.50
  - AFH Design \$5,601.93
  - CLR Design \$39,409.05 (\$29,912.52 + \$8,459.03 + \$1,037.50)
  - Bernards \$858,804.98
- 9. Adopt Budget Resolution increasing FY 2023-24 appropriations for Professional & Specialized Services in the amount of \$32,577 using excess revenue in the original approved budget.
- 10. Review next meeting dates and revise if necessary:
  - Wednesday, October 25, 2023
  - Wednesday, November 29, 2023
- 11. Receive staff reports
- 12. Chair's comments
- 13. Board Member comments
- 14. Adjourn

All supporting documentation is available for public review in the office of the Fresno County Zoo Authority, 2281 Tulare Street, Room 304, Fresno, 93721, during regular business hours.

For further information, please contact Ronald Alexander, Zoo Authority Coordinator, at 600-1710, email <u>zooauthority@co.fresno.ca.us</u>, or visit <u>www.zooauthority.org</u>. Requests for disability-related modification or accommodation needed in order to participate in the meeting must be made to the Zoo Authority Coordinator no later than 9:00 a.m. on the day prior to the meeting.

#### **AGENDA ITEM 5a**



#### FRESNO COUNTY ZOO AUTHORITY

#### **ACTION SUMMARY MINUTES**

9:00 AM, Wednesday, July 26, 2023

Fresno Chaffee Zoo

#### Simba Room

#### 894 West Belmont Avenue, Fresno, CA 93728

(559) 498-5910

#### 1. Call to Order CHAIRMAN ROMAN CALLED THE MEETING TO ORDER AT 9:04AM

2. Roll Call A QUORUM WAS PRESENT WITH MEMBERS ROMAN, GARABEDIAN, HERZOG, TOSTE, WATERHOUSE, AND ARIAS IN ATTENDANCE.

#### 3. Approve Agenda MEMBER ARIAS MOVED TO APROVE THE AGENDA. SECONDED BY MEMBER HERZOG. THE MOTION PASSED UNANIMOUSLY.

4. Public Comments

This portion of the meeting is reserved for persons desiring to address the board on matters within the Board's jurisdiction that are not on the agenda. Attention is called to the fact that the Board is prohibited from taking any action on matters that are not on the agenda. Members of the public are limited to three minutes to speak during Public Comments as well as for each item on the agenda. Before beginning comments, please state for the record your name and affiliation, if any

HELD. NONE RECEIVED.

- 5. Approve Consent Agenda Items These matters are routine in nature and are usually approved by a single vote. Prior to action by the Board, the public will be given the opportunity to remove any item from the Consent Calendar. Items removed from the Consent Calendar may be heard immediately following approval of the Consent Calendar
  - a. Review and approve minutes of May 24, 2023
  - b. Review and approve payment of County of Fresno June 2023 invoice for Professional and Specialized Services in the amount of \$16,476.95 for services through June 2023
  - c. Receive Treasurer's Reports for May, June and fourth quarter 2023

#### MEMBER HERZOG MOVED TO APPROVE THE CONSENT ITEMS. SECONDED BY MEMBER ARIAS. THE MOTION PASSED UNANIMOUSLY.

- 6. Receive Fresno Chaffee Zoo Corporation 2022 Annual Audit from Price Paige & Company RECEIVED. HENRY OUM, PRICE PAIGE & COMPANY AUDIT PARTNER, REPORTED ON THE ANNUAL AUDIT. ISSUED AN UNMODIFIED, CLEAN OPINION. DISCUSSION ENSUED REGARDING REPORTING PROPERTY VALUES, LEASES AND THE ASSOCIATED GENERALLY ACCEPTED ACCOUNTING PRINCIPLES.
- 7. Approve Fresno's Chaffee Zoo Corporation fiscal year 2023 Measure Z Capital funds totaling \$120, for reimbursement of Bank Fees to wire reimbursement funds to the Zoo **MEMBER HERZOG MOVED TO APPROVE THE CAPITAL FUNDS. SECONDED BY MEMBER WATERHOUSE. THE MOTION PASSED UNANIMOUSLY.**
- 8. Receive Fresno Chaffee Zoo Director's report RECEIVED. CEO JON DOHLIN REPORTED ON THE OPENING OF KINGDOMS OF ASIA AND THE BEST JUNE ATTENDANCE EVER. CONSTRUCTION: WORKING ON PHASE II OF KINDOMS OF ASIA. MASTER PLAN HAS TRIGGERED THE NEED FOR AN EIR FOR ROEDING PARK AND CHAFFEE ZOO PLAN. CONTRACTED WITH A CONSULTANT. LAUNCHED CENTENNIAL CAMPAIGN.
- 9. Receive Fresno Chaffee Zoo Corporation's May 2023 Year-to-Date Financial Report and June 2023 Early Insights RECEIVED. CFO NORA CROW REPORTED ON MAY KEY TAKEAWAYS: ATTENDANCE, SELF-GENERATED REVENUE, EXPENSES, OPERATING DEFICIT AND SURPLUS. REPORTED ON THE SAME INFO FOR JUNE. REPORTED MAY YTD VARIANCE ANALYSIS VS BUDGET. REPORTED ON PER CAPITA SPENDING AND THE BALANCE SHEET.
- 10. Review next meeting dates and revise if necessary:
  - Wednesday, August 30, 2023
  - Wednesday, September 27, 2023

NO CHANGES WERE MADE TO THE MEETING CALENDAR.

- 11. Receive staff reports DURING BOARD MEMBER COMMENTS, AUDITOR STAFF REPORTED ON/ANSWERED A QUESTION RAISED AT THE PREVIOUS MEETING REGARDING STAFF TURNOVER AND PLANS TO MITIGATE IT.
- 12. Chair's comments **THANKED ZOO STAFF.**
- 13. Board Member comments MEMBER GARABEDIAN REPORTED THAT SAFARI NIGHT IS APPROACHING. CONTACT HER REGARDING TABLES AND DONATIONS. MEMBER WATERHOUSE CONGRATULATED JON AND STAFF WHO WORKED WITH AFRICAN ADVENTURE.
- 14. Adjourn THERE BEING NO FURTHER BUSINESS BEFORE THE BOARD, CHAIRMAN ROMAN ADJOURNED THE MEETING AT 10:03AM.

All supporting documentation is available for public review in the office of the Fresno County Zoo Authority, 2281 Tulare Street, Room 304, Fresno, 93721, during regular business hours.

For further information, please contact Ronald Alexander, Zoo Authority Coordinator, at 600-1710, email <u>zooauthority@co.fresno.ca.us</u>, or visit <u>www.zooauthority.org</u>. Requests for disability-related modification or accommodation needed in order to participate in the meeting must be made to the Zoo Authority Coordinator no later than 9:00 a.m. on the day prior to the meeting.

#### AGENDA ITEM 5.b



Invoice for Professional Services in Support of the Zoo Authority Billing Hours and Expenses through August 2023

> Invoice Number 09-ZOO-092723

#### September 27, 2023

TO: Zoo Authority Board c/o County of Fresno 2281 Tulare St. Room 304 Fresno, CA 93721

Department / Title	Hours	Rates	Cost
ACTTC FR&A			
Accounting & Finance Div Chief	2.50	\$171.00	\$427.50
Accounting & Finance Manager	7.92	\$137.60	\$1,089.79
Accountant II		\$124.30	\$0.00
Accountant I	27.65	\$98.20	\$2,715.23
Account Clerk I		\$56.16	\$0.00
Account Clerk II	46.78	\$94.60	\$4,425.38
County Counsel			
Deputy County Counsel	2.80	\$159.00	\$445.20
CAO			
Board Coordinator		\$130.52	\$0.00
Professional Services Total	87.65		\$9,103.10
Measure Z Extension Fee			
California Department of Tax and Fee Adminis		\$32,576.42	
Invoice Total			\$41,679.52

FOR COUNTY USE ONLY						
	FC	R COUNTY US	SEONLY			
ACCOUNT	FUND	ORG	PROGRAM	SUBCLASS		
4885	0001	0300	0	10000		
		BILL TO:				
Zoo Authority Email to: <u>ronalexander@fresnocountyca.gov</u>						

Invoice Date	nvoice Date Invoice Due Date					
8/3/2023	24003	9/3/2023				
MAKE YOU	IR REMITTANCE	PAYABLE TO:				
FRESNO COUNTY TREASURER						
AND SEND I	T TO THE FOLLOW	ING ADDRESS:				
Oscar J. Gar	cia, CPA					
AUDITOR-CONTI	ROLLER/TREASURE	ER TAX				
COLLECTOR - ADMINSTRATION DIVISION						
PO BOX 1247 FRESNO, CA 93715-1247						
FRESINO, CA 93/13-124/						

#### PLEASE INCLUDE THE INVOICE NUMBER ON YOUR CHECK OR MONEY ORDER

	DESCRIPTION		AMOUNT
ACTTC FR&A (04100	300)		
Project Code:	9810ACCT		
FR&A Accounting Se	rvices for pay period ending	7/9/2023	\$ 1,727.10
	rvices for pay period ending	7/23/2023	\$ 1,960.32
		CURRENT AMOUNT DUE	
		Total Balance Due	\$ 3,687.42

Invoice					Invoice Date 8/30/2023	Invoice Number 24027		
	FC	DR COUNTY U	SE ONLY		MAKE YOU	R REMITTANCE	PAYA	
	FUND	ORG	PROGRAM	SUBCLASS				
	0001	0300	0	10000	FRESNO COUNTY TREASURE			
					AND SEND I	T TO THE FOLLOW	ING	
		BILL TO	:		Oscar J. Gard	cia, CPA		
ority					AUDITOR-CONTR	OLLER/TREASURE	RT	
:					COLLECTOR - AD	MINSTRATION DIV	/ S 0	
nder	@fresnocour	ntyca.gov						
					PO BOX 124	7		
					FRESNO, CA 9	3715-1247		

PLEASE INCLUDE THE INVOICE NUMBER ON YOUR CHECK OR MONEY ORDER
----------------------------------------------------------------

	DESCRIPTION		AMOUNT
ACTTC FR&A (041003	300)		
Project Code:	9810ACCT		
	· · · · · · · · · · · · · · · · · · ·	0/6/2022	4 2 220 2C
	vices for pay period ending	8/6/2023	\$ 3,338.36
FR&A Accounting Ser	vices for pay period ending	8/20/2023	\$ 1,632.12
		CURRENT AMOUNT DUE	
		Total Balance Due	\$ 4,970.4

# Statement

Date: August 30, 2023 Invoice # 24-02

FRESNO COUNTY COUNSEL 2220 Tulare Street, Suite 500 Fresno, CA 93721

Bill to: Zoo Authority VIA Email to Ron Alexander Comments:

Date		Description				Balance	Amount	
8/30/23		Invoice# 24-02 Billing for Professional Services for 7/24/23-8/20/23					\$	445.20
		PLEASE EMAIL COPY OF JV TO jmontoya@fresnocountyca.gov						
		1-30 Days	31-60 Days		61-90 Days	Over 90 Days		
Current		Past Due	Past Due		Past Due	Past Due	Amount Due	
	\$445.20							\$445.20

Remittance	
Invoice #	24-02
Date	
Amount Due	\$445.20
Amount Enclosed	

Make all checks payable to Fresno County Counsel 2220 Tulare Street, Suite 500, Fresno, CA 93721 Ph# 559/600-3479

INVOICE



Invoice Number: Invoice Date: Due Date: Customer ID: TF500529 08/22/2023 09/21/2023 CDTFA103677

Dept of Tax and Fee Admin

Fresno County Zoo Authority Fresno County Zoo Authority Attn: Controller 2281 Tulare St, Room 304 Fresno CA 93721

The cost (billable amount) incurred by the California Department of Tax & Fee Administration (CDTFA) for work associated with the preparation for the extension of the Fresno County Zoo Authority (FCZA) tax

<u>Line</u>	<u>Description</u>	<u>Quantity</u>	<u>Rate</u>	<u>Amount</u>
1	Tax Implementation	1.00	32,576.42	32,576.42
1	· · · · · · · · · · · · · · · · · · ·			

Amount Due (USD):

\$ 32,576.42

For billing questions, please contact us at (916)-309-1288

Contains confidential information and unauthorized use or disclosure is prohibited by State law.

Please detach this portion of the bill and return it with your payment.

Customer Name: Customer ID: Invoice ID: Due Date: Fiscal Year: Fresno County Zoo Authority CDTFA103677 TF500529 09/21/2023

Amount Due: Amount Paid: \$ 32,576.42

**Remit Payment To:** 

Dept of Tax and Fee Admin CA DEPT TAX AND FEE ADMIN 450 N STREET SACRAMENTO CA 95814

### **AGENDA ITEM 5c**



#### Fresno County Zoo Authority Treasurer's Report Unaudited Cash Basis For the Month Ended July 31, 2023

Summary of Measure Z Proceeds		
Tax Proceeds Received:		
	¢	1 005 000 40
- Measure Z - Sales Tax Proceeds	\$	1,995,098.46
Total Proceeds Received:	\$	1,995,098.46
Tax Proceeds Allocated:	¢	20.004.07
- Allocation to Zoo Authority Fund (2%)	\$	39,901.97
<ul> <li>Allocation to Trust Fund for Operations and Capital Projects (98%) Total Proceed Allocations</li> </ul>	\$	1,955,196.49 1,995,098.46
Total Proceed Allocations	φ	1,995,096.40
Cash Balance by Fund		
Zoo Authority Fund >> Administrative Fund 2%		
Beginning Cash Balance	\$	2,931,129.80
Receipts: - Measure Z Sales Tax Proceeds		39,901.97
- Interest Received		593.77
Disbursements: - PeopleSoft Financial Charges		(51.09)
Net Increase/(Decrease) to Cash		40,444.65
Ending Cash Balance - Zoo Authority Administrative Fund	\$	2,971,574.45
Trust Fund for FCZC Operations and Capital Projects     98%		
Beginning Cash Balance	\$	36,243,880.00
>>> Operations Fund		
Beginning Cash Balance		7,433,485.16
Receipts: - Measure Z Sales Tax Proceeds		651,732.16
- Interest Received		1,532.38
Disbursements: - FCZC Operations Claim #2023-05		(712,300.26)
- Wire Fees		(20.00)
Net Increase/(Decrease) to Cash		(59,055.72)
Ending Cash Balance - Available for Operations	\$	7,374,429.44
>>> Capital Facilities Project Fund		
Beginning Cash Balance	\$	28,810,394.84
Receipts: - Measure Z Sales Tax Proceeds	Ψ	1,303,464.33
- Interest Received		5,962.82
Disbursements: - FCZC Capital Claim #2023-05C		(1,178,790.86)
Net Increase/(Decrease) to Cash		130,636.29
Ending Cash Balance - Available for Capital Projects		28,941,031.13
		,- ,
Ending Balance Available for Operations and Capital Projects	\$	36,315,460.57
Total Interest Received During the Month		8,088.97

By Staff

Date \_\_\_\_\_

Accepted

Date

\* Interest receipts are recorded in the month received rather than in the month earned and were calculated on an annual percentage rate of 2.659% as of June 30, 2023.

\_\_\_\_\_



### Fresno County Zoo Authority

#### SUMMARY OF MEASURE Z SALES TAX PROCEEDS

AUTHORITY	<b>Prior Fise</b> 2020-21	cal Years 2021-22	2022-23	CURRENT FISCAL YEAR 2023-24			L YEAR			
	ACTUAL TAX RECEIPTS	ACTUAL TAX RECEIPTS	ACTUAL TAX RECEIPTS		BUDGETED TAX RECEIPTS		ACTUAL TAX RECEIPTS		BUDGET TO A	
July	1,493,025	2,124,574	2,050,253	\$	2,052,303	\$	1,995,098	\$	(57,205)	-2.79%
August	1,669,386	1,637,692	1,848,761				-		-	
September	1,417,789	1,638,799	1,702,532				-		-	
October	1,609,453	1,919,542	1,857,650				-		-	
November	1,437,716	1,649,471	1,871,323				-		-	
December	1,302,722	1,573,898	1,739,869				-		-	
January	1,388,858	1,555,927	1,599,634				-		-	
February	1,728,158	2,256,736	2,189,378				-		-	
March	1,292,553	1,529,499	1,622,972				-		-	
April	1,513,199	1,542,639	1,518,282				-		-	
Мау	1,632,214	1,972,403	1,807,486				-		-	
June	1,682,042	1,712,649	1,679,730				-		-	
Total	18,167,115	21,113,829	21,487,870	\$	2,052,303	\$	1,995,098	\$	(57,205)	-2.79%

#### TOTAL MEASURE Z PROCEEDS FROM INCEPTION \$ 246,127,937

Prepared by the County of Fresno, Office of the Auditor-Controller/Treasurer-Tax Collector



Fresno County Zoo Authority Treasurer's Report Unaudited Cash Basis For the Month Ended July 31, 2023

Summary of Quarterly Interest Receipts											
1st Quarter 2nd Quarter 3rd Quarter 4th Quarter							uarter	Total			
Fund	Subclass	Description	1st Alloc.	2nd Alloc.	1st Alloc.	2nd Alloc.	1st Alloc.	2nd Alloc.	1st Alloc.	2nd Alloc.	Interest
Date Re	eceived		7/21/2023								
4845 4850 4850	10000 10000 42700	Zoo Authority FCZC - Operations FCZC - CP	593.77 1,532.38 5,962.82	-		- -		- - -			\$ 593.77 \$ 1,532.38 \$ 5,962.82
Total			\$ 8,088.97	\$ -	\$ -	\$ -	\$ -	\$ -	\$ -	\$ -	\$ 8,088.97
	For Fiscal Year Ending June 30, 2024										



Fresno County Zoo Authority Capital Projects Fund Cash Flow For the Month Ended July 31, 2023

\$ 28,941,031

DEDUCTIONS (earmarked projects, FY23-24 expenditures paid through claim 2023-05C):

Zooplex Construction - June 2020	495,301
Asia Construction -July 2020	2,163,776
Asia Design - December 2017	301,170
Zooplex Design- August 2017	105,573
African River - June 2016	2,830,343
Mixed Species Exhibit Design - June 2021	48,678
SLC Biotank Design - Jan 2022	879
Mixed Species Exhibit Construction - July 2022/Nov 2022	5,842,554
SLC Biotank/Chiller - Construction - June 2022	156,206
Conservation Building - Construction - Sept 2022	1,277,119
Energy Efficiency - June 2022	527,635
Total Deductions:	\$

TOTAL:

\$ 15,191,797

(13,749,234)



TOTAL:

Fresno County Zoo Authority Operations Fund Cash Flow For the Month Ended July 31, 2023

Cash Balance as of 07/31/2023

\$ 7,374,429

#### DEDUCTIONS (Remaining budgets, paid through claim 2023-05):

Animal	2,091,560
Veterinary	251,501
Utilities	556,237
Animal Feed	336,820
Interest/Bank Charges	(20)
Maintenance-General Equipment	28,582
MaintWater/Water Standby	29,741
Commissary	169,958
Maintenance	519,795
Medical, Dental & Lab Supplies	10,851
Total Deductions:	\$ (3,995,025)
	\$ 3,379,404



Fresno County Zoo Authority Administration Fund Cash Flow For the Month Ended July 31, 2023

Cash Balance as of 07/31/2023	\$ 2,971,574	
DEDUCTIONS (FY 23-24 Remaining budgets, ZA Claim paid th		
Telephone Charges	250	
Memberships	500	
Office Expense	6,000	
Postage	1,000	
PeopleSoft Financials Charges	749	
Professional & Specialized Ser	170,789	
Data Processing Services	1,500	
Publications & Legal Notices	500	
Trans, Travel & Education	2,500	
Total Deductions:		\$ (183,788)
TOTAL:		\$ 2,787,786



#### Fresno County Zoo Authority Treasurer's Report Unaudited Cash Basis For the Month Ended August 31, 2023

Summary of Measure Z Proceed	ls					
<b>T D   D</b>						
Tax Proceeds Received			4 004 400 5			
-	Measure Z - Sales Tax Proceeds	<u>&gt;</u>	1,894,186.5			
Tay Drasada Allacatad	Total Proceeds Received: Tax Proceeds Allocated:					
Tax Proceeds Allocated	-		27 002 7			
-	Allocation to Zoo Authority Fund (2%) Allocation to Trust Fund for Operations and Capital Projects (98%)		37,883.7			
-	Total Proceed Allocations	\$	1,856,302.8 1,894,186.5			
	Total Proceed Allocations	φ	1,094,100.5			
ash Balance by Fund						
oo Authority Fund >>	> Administrative Fund 2%					
	Beginning Cash Balance	\$	2,971,574.4			
Receipts:	- Measure Z Sales Tax Proceeds		37,883.7			
Disbursements:	- PeopleSoft Financial Charges		(124.2			
	- ZA Staff Invoice Reimbursement for Professional Services		(16,476.9			
	Net Increase/(Decrease) to Cash		21,282.5			
	Ending Cash Balance - Zoo Authority Administrative Fund	\$	2,992,856.9			
rust Fund for FCZC Operations	Beginning Cash Balance	\$	36,315,460.5			
~~~	Operations Fund					
>>>			7 374 429 4			
	Beginning Cash Balance					
Receipts:	Beginning Cash Balance - Measure Z Sales Tax Proceeds		618,767.6			
Receipts: Disbursements:	Beginning Cash Balance		618,767.6 (1,069,705.0			
Receipts: Disbursements:	Beginning Cash Balance - Measure Z Sales Tax Proceeds - FCZC Operations Claim #2023-06 - Wire Fees		618,767.6 (1,069,705.0 (20.0			
Receipts: Disbursements:	Beginning Cash Balance - Measure Z Sales Tax Proceeds - FCZC Operations Claim #2023-06	\$	<b>7,374,429.4</b> 618,767.6 (1,069,705.0 (20.0) (450,957.4 <b>6,923,472.0</b>			
Receipts: Disbursements:	Beginning Cash Balance - Measure Z Sales Tax Proceeds - FCZC Operations Claim #2023-06 - Wire Fees Net Increase/(Decrease) to Cash Ending Cash Balance - Available for Operations	\$	618,767.6 (1,069,705.0 (20.0 (450,957.4			
Receipts: Disbursements:	Beginning Cash Balance         - Measure Z Sales Tax Proceeds         - FCZC Operations Claim #2023-06         - Wire Fees         Net Increase/(Decrease) to Cash         Ending Cash Balance - Available for Operations         Capital Facilities Project Fund		618,767.6 (1,069,705.0 (20.0 (450,957.4 <b>6,923,472.0</b>			
Receipts: Disbursements:	Beginning Cash Balance         - Measure Z Sales Tax Proceeds         - FCZC Operations Claim #2023-06         - Wire Fees         Net Increase/(Decrease) to Cash         Ending Cash Balance - Available for Operations         Capital Facilities Project Fund         Beginning Cash Balance	\$	618,767.6 (1,069,705.0 (20.0 (450,957.4 6,923,472.0 28,941,031.1			
Receipts: Disbursements: >>> Receipts:	Beginning Cash Balance         - Measure Z Sales Tax Proceeds         - FCZC Operations Claim #2023-06         - Wire Fees         Net Increase/(Decrease) to Cash         Ending Cash Balance - Available for Operations         Capital Facilities Project Fund         Beginning Cash Balance         - Measure Z Sales Tax Proceeds		618,767.6 (1,069,705.0 (20.0 (450,957.4 <b>6,923,472.0</b> <b>28,941,031.1</b> 1,237,535.2			
Receipts: Disbursements: >>> Receipts:	Beginning Cash Balance         - Measure Z Sales Tax Proceeds         - FCZC Operations Claim #2023-06         - Wire Fees         Net Increase/(Decrease) to Cash         Ending Cash Balance - Available for Operations         Capital Facilities Project Fund         Beginning Cash Balance         - Measure Z Sales Tax Proceeds         - FCZC Capital Claim #2023-06C		618,767.6 (1,069,705.0 (20.0 (450,957.4 <b>6,923,472.0</b> <b>28,941,031.1</b> 1,237,535.2 (764,890.1			
Receipts: Disbursements: >>> Receipts:	Beginning Cash Balance         - Measure Z Sales Tax Proceeds         - FCZC Operations Claim #2023-06         - Wire Fees         Net Increase/(Decrease) to Cash         Ending Cash Balance - Available for Operations         Capital Facilities Project Fund         Beginning Cash Balance         - Measure Z Sales Tax Proceeds		618,767.6 (1,069,705.0 (20.0 (450,957.4 <b>6,923,472.0</b> <b>28,941,031.1</b> 1,237,535.2 (764,890.1 472,645.0			
Receipts: Disbursements: >>> Receipts:	Beginning Cash Balance         - Measure Z Sales Tax Proceeds         - FCZC Operations Claim #2023-06         - Wire Fees         Net Increase/(Decrease) to Cash         Ending Cash Balance - Available for Operations         Capital Facilities Project Fund         Beginning Cash Balance         - Measure Z Sales Tax Proceeds         - FCZC Capital Claim #2023-06C         Net Increase/(Decrease) to Cash		618,767.6 (1,069,705.0 (20.0 (450,957.4 6,923,472.0 28,941,031.1			

By Staff

#### Accepted

Date

\* Interest receipts are recorded in the month received rather than in the month earned and were calculated on an annual percent rate of 2.659 as of June 30, 2023.



### Fresno County Zoo Authority

#### SUMMARY OF MEASURE Z SALES TAX PROCEEDS

AUTHORITY	Prior Fiscal Years           2020-21         2021-22         2022		2022-23	CURRENT FISCA 2023-24					
	ACTUAL TAX RECEIPTS	ACTUAL TAX RECEIPTS	ACTUAL TAX RECEIPTS		UDGETED RECEIPTS		ACTUAL K RECEIPTS	BUDGET TO A VARIANO	-
July	1,493,025	2,124,574	2,050,253	\$	2,052,303	\$	1,995,098	\$ (57,205)	-2.79%
August	1,669,386	1,637,692	1,848,761		1,850,610		1,894,187	43,577.00	2.35%
September	1,417,789	1,638,799	1,702,532				-	-	
October	1,609,453	1,919,542	1,857,650				-	-	
November	1,437,716	1,649,471	1,871,323				-	-	
December	1,302,722	1,573,898	1,739,869				-	-	
January	1,388,858	1,555,927	1,599,634				-	-	
February	1,728,158	2,256,736	2,189,378				-	-	
March	1,292,553	1,529,499	1,622,972				-	-	
April	1,513,199	1,542,639	1,518,282				-	-	
Мау	1,632,214	1,972,403	1,807,486				-	-	
June	1,682,042	1,712,649	1,679,730				-	 <u> </u>	
Total	18,167,115	21,113,829	21,487,870	\$	3,902,913	\$	3,889,285	\$ (13,628)	-0.35%

#### TOTAL MEASURE Z PROCEEDS FROM INCEPTION \$ 248,022,124

Prepared by the County of Fresno, Office of the Auditor-Controller/Treasurer-Tax Collector



Fresno County Zoo Authority Treasurer's Report Unaudited Cash Basis For the Month Ended August 31, 2023

	Summary of Quarterly Interest Receipts										
1st Quarter					2nd Quarter		3rd C	Quarter	4th Qu	Total	
Fund	Subclass	Description	1st Alloc.	2nd Alloc.	1st Alloc.	2nd Alloc.	1st Alloc.	2nd Alloc.	1st Alloc.	2nd Alloc.	Interest
Date R	eceived		7/21/2023								
4845 4850 4850		Zoo Authority FCZC - Operations FCZC - CP	593.77 1,532.38 5,962.82			- -		- -			\$ 593.77 \$ 1,532.38 \$ 5,962.82
Total			\$ 8,088.97	\$ -	\$ -	\$ -	\$ -	\$ -	\$-	\$ -	\$ 8,088.97
L	For Fiscal Year Ending June 30, 2024										



TOTAL:

Cash Balance as of 08/31/2023

Fresno County Zoo Authority Capital Projects Fund Cash Flow For the Month Ended August 31, 2023

DEDUCTIONS (earmarked projects, FY23-24 expenditures paid through claim 2023-06C):

Zooplex Construction - June 2020	492,425	
Asia Construction -July 2020	1,733,831	
Asia Design - December 2017	296,301	
Zooplex Design- August 2017	105,573	
African River - June 2016	2,830,343	
Mixed Species Exhibit Design - June 2021	48,028	
SLC Biotank Design - Jan 2022	879	
Mixed Species Exhibit Construction - July 2022/Nov 2022	5,651,300	
SLC Biotank/Chiller - Construction - June 2022	118,664	
Conservation Building - Construction - Sept 2022	1,228,834	
Energy Efficiency - June 2022	478,166	
Total Deductions:		\$ (12,984,344
		\$ 16,429,332

29,413,676

\$



TOTAL:

Fresno County Zoo Authority Operations Fund Cash Flow For the Month Ended August 31, 2023

Cash Balance as of 08/31/2023

\$ 6,923,472

#### DEDUCTIONS (Remaining budgets, paid through claim 2023-06):


Animal	1,519,469
Veterinary	192,488
Utilities	457,648
Animal Feed	290,169
Interest/Bank Charges	(40)
Maintenance-General Equipment	25,840
MaintWater/Water Standby	0
Commissary	130,621
Maintenance	304,493
Medical, Dental & Lab Supplies	4,611
Total Deductions:	\$ (2,925,299)
	\$ 3,998,173



Fresno County Zoo Authority Administration Fund Cash Flow For the Month Ended August 31, 2023

Cash Balance	\$ 2,992,857		
DEDUCTIONS (FY 23-24 Remain			
Telep	hone Charges	250	
Memb	perships	500	
Office	e Expense	6,000	
Posta	ige	1,000	
Peop	leSoft Financials Charges	625	
Profe	ssional & Specialized Ser	170,789	
Data	Processing Services	1,500	
Public	cations & Legal Notices	500	
Trans	s, Travel & Education	2,500	
Total	Deductions:		\$ (183,664)
TOTAL:			\$ 2,809,193

### **AGENDA ITEM 6**



DATE:September 27, 2023TO:Fresno County Zoo Authority BoardFROM:Jon Forrest Dohlin, Chief Executive Officer<br/>Fresno Chaffee Zoo CorporationSUBJECT:Zoo Director's Report

#### **RECOMMENDED ACTION:**

Receive Fresno Chaffee Zoo Director's report.



DATE: September 27, 2023

TO: Fresno County Zoo Authority Board

FROM: Nora Crow, Chief Financial Officer Fresno Chaffee Zoo Corporation

SUBJECT: July 2023 Year-to-Date Financial Report

#### **RECOMMENDED ACTION:**

Receive Fresno Chaffee Zoo Corporation's July 2023 Year-to-Date Financial Report and August 2023 Early Insights.

#### ATTACHMENTS:

July 2023 Financial Report



### **Financial Report**

# July 2023 YTD August 2023 Early Insights

# Summary

### July 2023

# Key Takeaway: Attendance was over budget for the month; very busy Summer Camps which were attended by 7,944 during June and July; Ice Cream Zoofari attended by 1,069 guests, grossed \$20,647

- \$10,279,236 self-generated revenue YTD (8% below budget)
- \$14,860,942 total expenses (7% below budget)
- \$4.,581,706 operating deficit (less than budgeted deficit of \$4,825,413)
- \$882,228 operating surplus with Measure Z support (budgeted surplus of \$930,384)
- \$9,101,687 net surplus MZ Capital Funds, Depreciation, Investment Income/Interest

### August 2023:

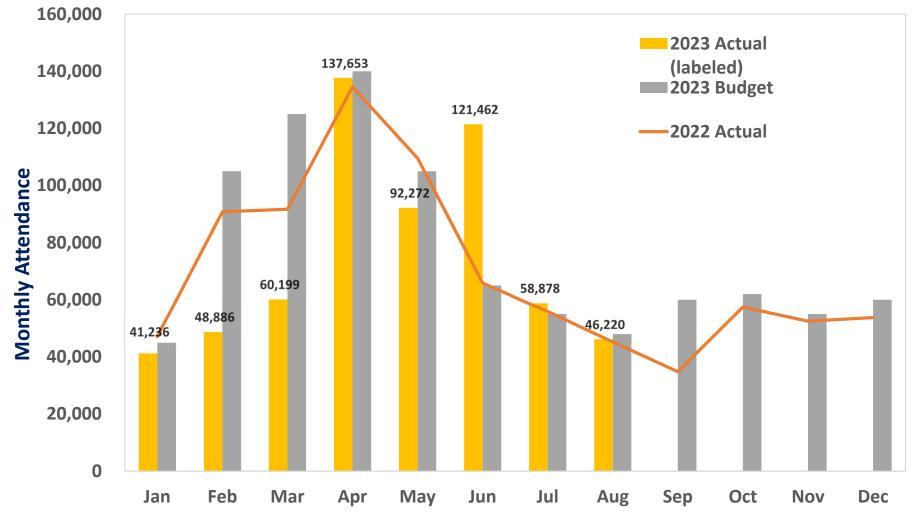
### Key Takeway: Attendance was slightly below budget for the month; final days of Summer camp attendance was 621

- \$11.5m self generated revenue YTD (6% below budget)
- \$16.9m total expenses (7% below budget)
- \$5.4m operating deficit (less than budgeted deficit of \$6.0m)
- \$675k operating surplus with Measure Z support (budgeted surplus of \$405k)
- \$8.4m net surplus MZ Capital Funds, Depreciation, Investment Income/Interest



# 2023 – Attendance

July 2023 = 58,878 (105% of 2022, 107% of budget) July 2023 YTD attendance = 560,586 (94% of 2022, 88% of budget) August 2023 YTD attendance = 606,8066 (95% of 2022, 88% of budget)





# July '23 YTD – Variance Analysis vs. Budget

Summary	FY 23 Actual	FY 23 Budgeted	FY 23 Diff.	% Diff.	FY 22 Actual	FY 22 Diff.	% Diff.
Attendance	560,586	640,000	(79,414)	(12%)	595,402	(34,816)	(6%)
Revenue	\$10,279,236	\$11,233,170	(\$953,934)	(8%)	\$9,866,962	\$412,273	4%
Personnel Expenses	\$9,246,544	\$9,668,399	(\$421,855)	(4%)	\$7,146,005	\$2,100,539	29%
Other Expenses	\$5,614,398	\$6,390,184	(\$775,786)	(12%)	\$4,835,980	\$778,417	16%
Operations Surplus (Deficit)	(\$4,581,706)	(\$4,825,413)	\$243,707	5%	(\$2,115,023)	(\$2,466,683)	(117%)
Measure Z Operating	\$5,463,935	\$5,755,797	(\$291,862)	(5%)	\$4,427,863	\$1,036,072	23%
Operations + MZ Surplus (Deficit)	\$882,228	\$930,384	(\$48,156)	(5%)	\$2,312,840	(\$1,430,611)	(62%)
Other Non-Operating	\$8,219,459	\$657,453	\$7,562,006	nm	\$7,115,620	\$1,103,839	16%
Net Surplus (Deficit)	\$9,101,687	\$1,587,837	\$7,513,850	473%	\$9,428,460	(\$326,773)	(3%)

Revenue - Selected Detail	FY 23 Actual	FY 23 Budgeted	FY 23 Diff.	% Diff.	FY 22 Actual	FY 22 Diff.	% Diff.
Admissions	\$3,560,135	\$4,320,000	(\$759,865)	(18%)	\$3,598,425	(\$38,290)	(1%)
Membership	\$1,753,598	\$1,471,875	\$281,723	19%	\$1,599,385	\$154,213	10%
Food Services/Gift Shop	\$1,227,361	\$1,337,600	(\$110,239)	(8%)	\$1,095,705	\$131,656	12%
Special Exhibit	\$430,620	\$661,500	(\$230,880)	(35%)	\$1,052,173	(\$621,553)	(59%)
Grants/Fundraising, ex-bequest	\$342,002	\$310,834	\$31,168	10%	\$175,342	\$166,661	95%
Bequest - unrestricted	-	nm	nm	nm		nm	nm
Other	\$2,965,520	\$3,131,361	(\$165,841)	(5%)	\$2,345,933	\$619,587	26%
Revenue	\$10,279,236	\$11,233,170	(\$953,934)	(8%)	\$9,866,962	\$412,273	4%

Expenses - Selected Detail	FY 23 Actual	FY 23 Budgeted	FY 23 Diff.	% Diff.	FY 22 Actual	FY 22 Diff.	% Diff.
Personnel - Animal/Vet.	\$3,225,301	\$3,372,314	(\$147,013)	(4%)	\$2,679,954	\$545,346	20%
Personnel - Education	\$1,462,449	\$1,304,184	\$158,265	12%	\$1,033,094	\$429,354	42%
Personnel - Maint./Hort.	\$1,022,490	\$1,126,381	(\$103,891)	(9%)	\$707,309	\$315,181	45%
Personnel - Other	\$3,536,305	\$3,865,520	(\$329,215)	(9%)	\$2,725,647	\$810,657	30%
Animal Services	\$319,584	\$438,844	(\$119,260)	(27%)	\$313,183	\$6,401	2%
Special Exhibit	\$271,875	\$154,618	\$117,257	76%	\$493,406	(\$221,531)	(45%)
Utilities	\$572,199	\$564,000	\$8,199	1%	\$514,770	\$57,429	11%
Repairs & Replacements	\$387,247	\$625,758	(\$238,511)	(38%)	\$270,097	\$117,150	43%
Contracted/Prof. Services	\$769,860	\$850,800	(\$80,940)	(10%)	\$892,898	(\$123,038)	(14%)
Conservation	\$35,963	\$158,512	(\$122,549)	(77%)	\$35,911	\$52	0%
Accumulated Op Ex - Other	\$3,257,669	\$3,597,652	(\$339,983)	(9%)	\$2,315,714	\$941,955	41%
Operating Expenses	\$14,860,942	\$16,058,583	(\$1,197,641)	(7%)	\$11,981,985	\$2,878,957	24%

# Per Capita Spending on Grounds (1 of 3)

### **Price Reference**

	Non-Member							Memb	er	
Selected Ticket Prices	2023	2022	2021	2020	2019	2023	2022	2021	2020	2019
Adult Ticket	\$14.95	\$14.95	\$14.95	\$14.95	\$12.95	-	-	-	-	-
Child Ticket	\$8.95	\$8.95	\$8.95	\$8.95	\$7.95	-	-	-	-	-
Giraffe Feeding	\$6.00	\$5.00	\$5.00	\$3.00	\$3.00	\$5.00	\$4.00	\$3.00	\$3.00	\$3.00
Stingray Bay Admission	\$5.00	\$4.00	\$4.00	\$2.00	\$2.00	-	-	-	-	-
Stingray Bay Feeding	\$2.00	\$2.00	\$2.00	\$2.00	\$1.00	\$2.00	\$2.00	\$2.00	\$2.00	\$1.00
Adult Zoorassic Park		\$6.00	\$6.00	\$5.00	\$4.00		\$5.00	\$5.00	\$5.00	\$4.00
Child Zoorassic Park		\$5.00	\$5.00	\$4.00	\$3.00		\$4.00	\$4.00	\$4.00	\$3.00
Butterfly Garden	\$5.00					\$4.00				

Note: Additional prices/discounts offered for seniors, groups, total experience ticketholders, etc. Free attendance includes babies, complimentary ticketholders, etc.

# Per Capita Spending on Grounds (2 of 3)

	July 2023	June 2023	May 2023	July 2022
Attendance	58,878	121,462	92,272	55,901
General Admission	29,615	62,173	40,720	29,672
Total Experience GA	11,695	23,078	15,949	12,559
Members	19,350	39,975	18,047	19,648
Programs & Events (P&E)	9,913	19,314	33,505	6,581
Giraffe Feeding				
Attendance	21,109	38,366	33,522	18,179
Total Experience	11,695	23,078	15,949	12,559
Revenue	\$90,929	\$176,100	\$134,269	\$62,605
Capture Rate	36%	32%	36%	33%
Capture Rate, ex. P&E	35%	31%	45%	29%
Average Revenue	\$4.31	\$4.59	\$4.01	\$3.44
Stingray Bay				
Attendance	21,389	24,143	37,262	18,758
Total Experience	11,695	23,078	15,949	12,559
Revenue	\$52,260	\$116,297	\$97,580	\$37,456
Capture Rate	36%	20%	40%	34%
Capture Rate, ex. P&E	44%	24%	63%	38%
Average Revenue	\$2.44	\$4.82	\$2.62	\$2.00
Special Exhibit				
Attendance	14,778	28,633	22,611	19,900
Total Experience	11,695	23,078	15,949	12,559
Revenue	\$65,311	\$139,084	\$110,238	\$88,237
Capture Rate	25%	24%	25%	36%
Capture Rate, ex. P&E	30%	28%	38%	40%
Average Revenue	\$4.42	\$4.86	\$4.88	\$4.43

# Per Capita Spending on Grounds (3 of 3)

	July 2023	June 2023	May 2023	July 2022
General Admission	29,615	62,173	40,720	29,672
Total Experience GA	11,695	23,078	15,949	12,559
	39%	37%	39%	42%
Members	19,350	39,975	18,047	19,648
Attendance ex P&E	48,965	102,148	58,767	49,320
Giraffe	21,109	38,366	33,522	18,179
Stingray	21,389	24,143	37,262	18,758
Special Exhibit	14,778	28,633	22,611	19,900
P&E attendance	9,913	19,314	33,505	6,581
Total attendance	58,878	121,462	92,272	55,901
Admissions	\$334,281	\$771,294	\$570,026	\$281,759
Food	\$73,926	\$199,887	\$136,942	\$60,468
Gift Shop	\$41,668	\$96,626	\$84,305	\$41,929
Giraffe	\$90,929	\$176,100	\$134,269	\$62,605
Stingray	\$52,260	\$116,297	\$97,580	\$37,456
Special Exhibit	\$65,311	\$139,084	\$110,238	\$88,237
Revenue sub-total	\$658,375	\$1,499,288	\$1,133,360	\$572,454
Admissions	\$6.83	\$7.55	\$9.70	\$5.71
Food	\$1.51	\$1.96	\$2.33	\$1.23
Gift	\$0.85	\$0.95	\$1.43	\$0.85
Giraffe	\$1.86	\$1.72	\$2.28	\$1.27
Stingray	\$1.07	\$1.14	\$1.66	\$0.76
Special Exhibit	\$1.33	\$1.36	\$1.88	\$1.79
Per capita (GA & members)	\$13.45	\$14.68	\$19.29	\$11.61
Admissions	\$5.68	\$6.35	\$6.18	\$5.04
Food	\$1.26	\$1.65	\$1.48	\$1.08
Gift	\$0.71	\$0.80	\$0.91	\$0.75
Giraffe	\$1.54	\$1.45	\$1.46	\$1.12
Stingray	\$0.89	\$0.96	\$1.06	\$0.67
Special Exhibit	\$1.11	\$1.15	\$1.19	\$1.58
Per capita (all attendance)	\$11.18	\$12.34	\$12.28	\$10.24

# FCZC Balance Sheet – July 2023

	July 2023	July 2022
ASSETS		
Current Assets		
Cash	\$3,576,229	\$3,662,436
Short Term Investments-Retention	\$2,075,784	\$2,522,141
Accounts Receivable	\$4,066,144	\$6,118,717
Prepaid Expenses	\$433,132	\$196,360
Total Current Assets	\$10,151,289	\$12,499,654
Other Assets		
Long Term Investments	\$18,799,492	\$17,699,636
Buildings, Equipment, Vehicles, and Furniture (net)	\$4,233,366	\$3,887,526
Exhibits	\$64,050,563	\$56,229,894
Construction in Progress	\$49,257,780	\$48,387,942
Goodwill	\$63,451	\$74,026
Beneficial Use of Land	\$5,212,326	\$5,299,901
Total Other Assets	\$141,616,977	\$131,578,924
TOTAL ASSETS	\$151,768,266	\$144,078,578
LIABILITIES AND NET ASSETS		
Liabilities		
Accounts Payable and Accrued Liabilities	\$3,003,432	\$3,340,208
Deferred Revenue	\$2,332,080	\$1,283,954
Retention Payable	\$2,167,180	\$2,558,042
Long-Term Liabilities	\$90,192	\$91,376
Total Liabilities	\$7,592,884	\$7,273,580
Net Assets (Equity)		
Fund Balance-Without donor restriction	\$127,807,714	\$120,382,861
Fund Balance-With donor restriction	\$6,198,246	\$6,283,333
Fund Balance-Permanently Restricted	\$81,580	\$78,736
Fund Balance-Board Designated	\$10,087,842	\$10,060,068
Total Net Assets (Equity)	\$144,175,382	\$136,804,998
TOTAL LIABILITIES AND NET ASSETS	\$151,768,266	\$144,078,578

# FCZC Balance Sheet – August 2023

	August 2023	August 2022
ACCETC -	2023	2022
ASSETS		
Current Assets		¢2.007.070
Cash	\$3,530,550	\$3,067,678
Short Term Investments-Retention	\$2,121,593	\$2,565,720
Accounts Receivable	\$2,933,399	\$5,969,808
Prepaid Expenses	\$371,075	\$152,103
Total Current Assets	\$8,956,617	\$11,755,309
Other Assets		
Long Term Investments	\$18,374,320	\$17,128,285
Buildings, Equipment, Vehicles, and Furniture (ne	\$4,244,361	\$4,043,165
Exhibits	\$64,050,563	\$55,875,450
Construction in Progress	\$49,302,269	\$49,468,678
Goodwill	\$63,451	\$73,065
Beneficial Use of Land	\$5,212,326	\$5,299,901
Total Other Assets	\$141,247,290	\$131,888,543
TOTAL ASSETS	\$150,203,907	\$143,643,852
LIABILITIES AND NET ASSETS		
Liabilities		
Accounts Payable and Accrued Liabilities	\$2,108,365	\$3,132,312
Deferred Revenue	\$2,330,298	\$1,263,858
Retention Payable	\$2,167,406	\$2,601,676
Long-Term Liabilities	\$87,167	\$139,561
Total Liabilities	\$6,693,236	\$7,137,407
Net Assets (Equity)		
Fund Balance-Without donor restriction	\$127,033,924	\$120,299,705
Fund Balance-With donor restriction	\$6,199,649	\$6,284,731
Fund Balance-Permanently Restricted	\$79,602	\$75,844
Fund Balance-Board Designated	\$10,197,496	\$9,846,165
Total Net Assets (Equity)	\$143,510,671	\$136,506,445
TOTAL LIABILITIES AND NET ASSETS	\$150,203,907	\$143,643,852

DRAFT – subject to final month-end adjustments

### INVOICE

**Jeanette Pletcher** 2020 Froude St San Diego, CA 92107 nttpltchr@gmail.com 208 340 8281 beezkneezcreative.com



#### Fresno Chaffee Zoo

Bill to

Fresno Chaffee Zoo 894 West Belmont Ave. Fresno, CA 93728

#### Invoice details

Invoice no.: 2132 Invoice date: 08/27/2023 Due date: 09/26/2023

	Product or service		Amount
1.	Services		\$2,854.00
	Kingdoms of Asia Evaluation: 5% retention of original contract (\$57,080)		
2.	Services		\$382.50
	Kingdoms of Asia Evaluation: 5% retention of addended contract signed July 2021 (\$7650)		
		Total	\$3,236.50
	Note to customer		

Working with you is sweet!



#### Invoice – Interpretive Design Services – Fresno Chaffe Zoo Kingdoms of Asia

July 28, 2023

Ms. Caitlin Huff Interpretive Content Coordinator Ms. Emily Valdez Marketing Director Fresno Chaffee Zoo 894 W. Belmont Ave. Fresno, CA 93728

Interpretive Design	
Final Payment Retainage	\$5,601.93
Total	\$5,601.93

Balance due and payable upon receipt. Please make check payable to AFH Design, LLC, Thank you, Ana Hernandez



1-1001-22-0195-interp.



EXHIBIT DESIGN • ARCHITECTURE • LANDSCAPE ARCHITECTURE

.

mark e. beauchamp, asla • gregory j. dykstra, ala • gregg b. leicester, asla

Fresno Chaffee Zoo Jesse Santiago	Invoice (Number: Date	10538 08/31/2023
Administrative Office 1250 W. Olive Avenue	Suc	00/0 //2020
Fresno, CA 93728		·

For Retainage through Construction for Kingdoms of Asia

**Invoice Summary** Contract 5% Prior Current Billed Description Amount Billed Retainage MIXED SPECIES COOLER ADD SERV. 2,500.00 125.00 0.00 125.00 PLANTING & IRRIGATION AT COBRA PATH 2,000.00 0.00 100.00 100.00 CONSTRUCTION ADMINISTRATION 684,931.00 34,246.55 29,912.52 4,334.03 CONSTRUCTION ADMIN EXTENSION 78,000.00 3,900.00 0.00 3,900.00 Total 8,459.03

Invoice total

8,459.03



EXHIBIT DESIGN • ARCHITECTURE • LANDSCAPE ARCHITECTURE

mark e. beauchamp, asla • gregory j. dykstra, aia • gregg b. leicester, asla

Fresno Chaffee Zoo	Invoice (Number:	10539
Jesse Santiago	Date	08/31/2023
Administrative Office		
1250 W. Olive Avenue		
Fresno, CA 93728		

#### For Retainage through Construction for Kingdoms of Asia Café Modifications

Invoice Summary				
·	Contract	5%	Prior	Current
Description	Amount	Retainage	Billed	Billed
Café Modifications	20,750.00	1,037.50	0.00	1,037.50
·	Total		······	1,037.50

Invoice total


1,037.50

.

5	APPLICATION FOR PAYMENT
BERNARDS BUILDERS + MANAGEMENT SERVICES	Project:KINGDOMS OF ASISA - FRESNO CHAFFEE ZOOApplication No.:36Period From:8/1/2023Application Date:8/19/2023Period To:8/31/2023
To: Fresno Chaffee Zoo CLR Design 1250 W. Olive Ave. 34921 Calle del Sol Fresno, Ca. 93728-2891 Capistrano Beach, Ca. 92624	Please Remit Payment To: Bernards 555 First Street San Fernando, CA 91340 (818) 898-1521
Owner's Contract No.: FCZ17ASI Contract Date: 9/14/2020	Bernards Job No.: 1722 Invoice No: 22788
1.Original Contract Sum\$ 31,374,4002.Net Change Orders\$ 3,014,4833.Contract Sum to Date\$ 34,388,8864.Total Completed and Stored to Date\$ 34,371,2775.Retention (Col I from line item breakdown)\$ 1,717,6056.Total Earned With Retention\$ 32,653,667(Line 4 less Line 5)7.Less Previous Billings\$ 32,419,283(Line 6 from the preceding application)8.Current Balance Due\$ 234,3779.Balance to Finish, Plus Retainage\$ 1,735,227(Line 3 less Line 6)\$	1.00       The undersigned Contractor certifies that to the best of the Contractor's         1.00       knowledge, information and belief the Work covered by this Application for         1.47       Payment has been completed in accordance with the Contract Documents, that all         1.96       amounts have been paid by the Contractor for work for which previous certificates         1.51       for Payment were issued and payments received from the Owner, and that current         1.91       payment shown is now due.         1.91       Image: Contractor for the Owner, and that current         1.91       Image: Contractor for the Owner, and that current         1.91       Image: Contractor for the Owner, and that current         1.91       Image: Contractor for the Owner, and that current         1.91       Image: Contractor for the Owner, and that current         1.91       Image: Contractor for the Owner, and that current         1.91       Image: Contractor for the Owner, and that current         1.91       Image: Contractor for the Owner, and that current         1.91       Image: Contractor for the Owner, and that current         1.91       Image: Contractor for the Owner, and that current         1.91       Image: Contractor for the Owner, and that current         1.91       Image: Contractor for the Owner, and that current         1.91       Image: C
Approved By: CLR Design, Inc Approved By: Fresng Chaffee 200 Jon Dohlinor Lily Wachter	Date: $$

T19.04.10

rev. 4/29/08



DATE:	September 27, 2023
TO:	Fresno County Zoo Authority Board
FROM:	Sam Vang, Zoo Authority Auditor Staff
SUBJECT:	Increase appropriations for Zoo Authority Administration for Fiscal Year 2023-24

#### **RECOMMENDED ACTION:**

### Adopt Budget Resolution increasing FY 2023-24 appropriations for Professional & Specialized Services in the amount of \$32,577 using excess revenue in the original approved budget.

#### ALTERNATIVE ACTION:

An alternative action is to approve and authorize the use of the Zoo Authority's Net Position, which is \$2,992,857 as of August 31, 2023, to pay for admin claims.

#### FISCAL IMPACT:

Approval of the recommended action will reduce excess revenue in the original approved budget from \$294,627 to \$262,050. Alternatively, if Alternative Action was to be approved, the Authority's Net Position will be reduced from \$2,992,857 to \$2,960,280.

#### DISCUSSION:

Expenditure appropriations for Professional & Specialized Services for the fiscal year 2023-24 did not anticipate the charges for California Department of Tax & Fee Administration (CDTFA) for work associated with the preparation for the extension of Measure Z. The request is to increase appropriations by the amount of \$32,577, which will pay for the CDTFA invoice amount services not included in the original approved budget.

#### ATTACHMENTS:

**Budget Resolution** 

	Resolution No. 23-002							
1	BEFORE THE BOARD MEMBERS							
2	OF THE							
3	COUNTY OF FRESNO, ZOO AUTHORITY							
4								
5 6 7	IN THE MATTER OF INCREASING THE FY ) 2023-24 APPROPRIATIONS IN THE FRESNO ) COUNTY ZOO AUTHORITY ACCOUNT 7295 IN ) RESOLUTION THE AMOUNT OF \$32,577.							
8								
9	WHEREAS, the Fresno County Zoo Authority Professional & Specialized							
10	Service Account 7295 requires an increase by \$32,577 to account for							
11	expenses associated with the preparation for the extension of the Fresno							
12	County Zoo Authority by the California Department of Tax & Fee Administration.							
13	WHEREAS, said monies are not included in the FY 2023-24 adopted							
14	appropriations for Professional & Specialized Services Account 7295.							
15	WHEREAS, \$32,577 is available in the cash balance of Fresno County Zoo							
16	Authority Fund 4845, Subclass 10000, Fresno County Zoo Authority							
17	Organization 9810.							
18	NOW, THEREFORE, IT IS ORDERED that the Auditor-Controller/Treasurer-							
19	Tax Collector is authorized to increase the appropriations in the FY 2023-24							
20	Account 7295 as follows:							
21								
22	FUND 4845 Fresno County Zoo Authority							
23	SUBCLASS 10000							
24	ORGANIZATION 9810 Fresno County Zoo Authority							

1	7000 - SERVICES AND SUPPLIES						
2	ACCOUNT	7295	Professional & Specialized Ser	\$32,577			
3	TOTAL SERVICES AND SUPPLIES		<u>\$32,577</u>				
4	TOTAL APPROPRIATIONS		\$32,577				
5							
6	BE IT FURTHER RESOLVED, that the appropriations for the FY 2023-24						
7	Fresno County Zoo A	Authority A	ccount 7295 be increased as follow	S:			
8	FUND	4845	Fresno County Zoo Authority				
9	SUBCLASS	10000					
10	ORGANIZATION	9810	Fresno County Zoo Authority				
11	ACCOUNT	7295	Professional & Specialized Ser	<u>\$32,577</u>			
12							
13	TOTAL APPROPRIATIONS						